

ESF / ESF Reporting / HEER - 091159129 - Year Two - Page 19 - Review

HEER Recipient Reporting Data Collection - Year Two

Last Modified: linda.perez@saniuanbautista.edu - 5/5/2022, 1:42:57 PM

 \wedge Page 19 - Review **General Information** Institutions must provide complete answers to each question. However, for the second annual report covering January 1, 2021-December 31, 2021, institutions have the option of taking more time to submit answers to questions marked with a clock symbol ①. Institutions can submit answers to guestions marked with a clock symbol ② in early 2022 as part of the second annual report (in alignment with the table above) OR in early 2023 as part of the third annual reporting process. Starting with the third annual report, institutions must provide answers to all questions including those marked with a clock symbol • per the reporting schedule in the table above. Institutional Identifiers and Contact Information: DUNS# Institution Name ESCUELA DE MEDICINA SAN JUAN BAUTISTA. INC. 091159129 LIEL/CANAN Identify the applicable OPEID(s) for this annual report: 003177300 Identify the applicable IPEDS unitid(s) for this annual report: 430670 For this annual report, please report on these HEERF grant PR/Award Numbers:

In Progress

PR/Award Number (Program) / Award Amount P425F202378 (Student Aid) / \$396 717

PR/Award Number (Program) / Award Amount P425F210011 (Institutional Portion) / \$223 480

PR/Award Number (Program) / Award Amount
P425L200481 (Minority Serving Institutions) / \$62.332

2) Did you expend all of your HEERF I, II, & III funds available prior to the end of the reporting period, making this your final annual report?



Institutions that expended all of their HEERF funds in calendar year 2021 may need to finalize their calendar year 2021 reporting in early 2023 if they choose to delay reporting on the questions labeled with a clock symbol **\(\Omega** until the early 2023 reporting timeframe.

Websites

- Reporting on institution websites:
- a) HEERF quarterly reporting webpage URL:

Ouarterly Reporting URL

https://www.saniuanbautista.edu/covid-19-updates-and-resources.html

b) Student Portion Reporting: Provide all active website URLs posted by your campus, or by the institution on behalf of your campus(es), as required by the public posting requirement from the May 13, 2021 notice in the Federal Register for the student portion including any active URLs that provide archived information.

https://www.sanjuanbautista.edu/covid-19-updates-and-resources.html

See https://www.federalregister.gov/d/2021-10196.

Institutional Portion, (a)(1), (a)(2), and (a)(3) reporting: Provide all active website URLs posted by your campus, or by the institution on behalf of your campus(es), as required by the Quarterly Public Reporting Form for (HEERF I, II, III) (a)(1), (a) (2), and (a)(3) Institutional Portion including any active URLs that provide archived information.

https://www.sanjuanbautista.edu/covid-19-updates-and-resources.html

See https://www2.ed.gov/about/offices/list/ope/heerfreporting.html.

How Aid Helped



a) HEERF enabled my institution to continue offering planned programs (i.e., programs of study listed in our course catalog) that were at risk of discontinuation due to pandemic-related factors

Strongly disagree Disagree Neutral Agree Strongly agree N/A Unable to Determ
--

b) HEERF enabled my institution to keep student net prices similar to pre-pandemic levels

Strongly disagree	Disagree	Neutral	Agree	Strongly agree	N/A	Unable to Determine
-------------------	----------	---------	-------	----------------	-----	---------------------

Net price refers to costs covered by students and their families and is calculated by adding tuition, fees, books, supplies, and living costs and subtracting grant and/or scholarship aid (e.g., Pell grants, school-based grants, merit scholarships)

c) HEERF enabled my institution to keep students enrolled by providing them with electronic devices and Internet access

d) HEERF enabled my institution to keep students enrolled who were at risk of dropping out due to pandemic-related factors by providing direct financial support to students

Strongly disagree	Disagree	Neutral	Agree	Strongly agree	N/A	Unable to Determine
-------------------	----------	---------	-------	----------------	-----	---------------------

e) HEERF enabled my institution to keep faculty, staff, employees, and contractors at full salary levels who were at risk of unemployment due to pandemic-related factors

Strongly disagree	Disagree	Neutral	Agree	Strongly agree	N/A	Unable to Determine
-------------------	----------	---------	-------	----------------	-----	---------------------

f) HEERF enabled my institution to purchase COVID tests, health screening, and the healthcare needed to help students and faculty

Strongly disagree Disagree Neutral Agree Strongly agree N/A Unable to Determine

Aid Determination

- 5) How did your institution determine which students received emergency financial aid grants to students and how much each student would receive? Please indicate if any of the following strategies were used at least once during the reporting period
- a) Did you ask students to apply for funds?

b) Did you use any institutional administrative data (preexisting data that did not come from a HEERF-specific application form) in determining the amount of funds awarded to students?





- i) Which of these student factors did you prioritize in the grant determination process?
- 1) Enrollment intensity (i.e., full-time/part-time status, number of credits the student is taking, etc.)



Location (i.e., branch campus)



3) Pell Grant eligibility



4) FAFSA data elements



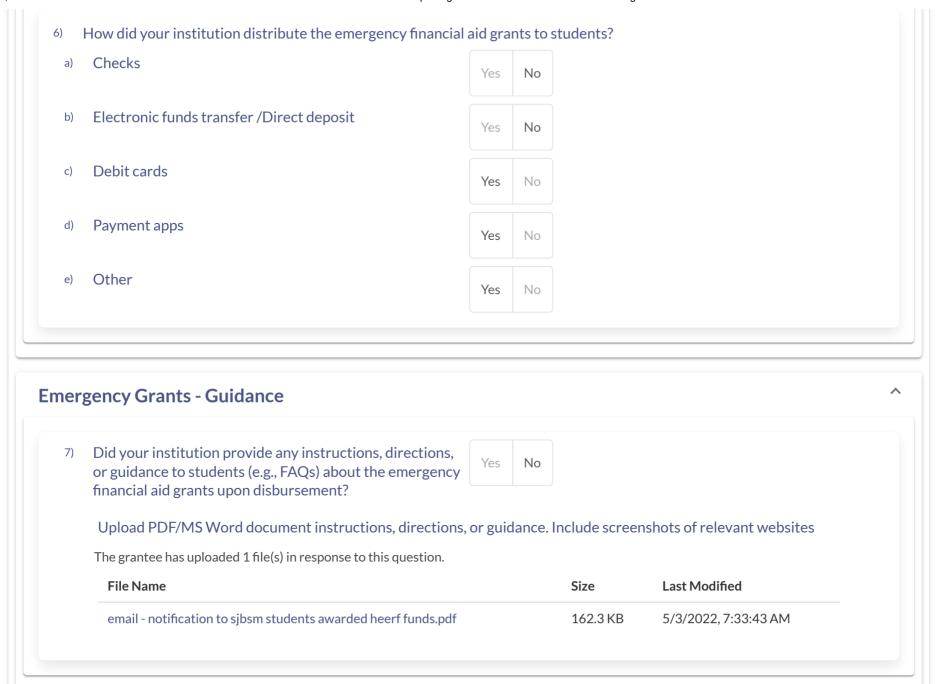
Yes No

a) Which FAFSA data elements did you use?

	.0 KB		5/3/2022, 10:55:31 AM
The grantee has uploaded 1 file(s) in response to this question. File Name Size			Last Modified
Upload PDF/MS Word document instructions, direction	s, or guid	ance. I	include screenshots of relevant websites
Did your institution use a specific methodology to calculate award amounts that is captured in a flowchart, set of equations, a formula, or other documentation?	Yes	No	
Did your institution use a specific methodology to			
8) Other	Yes	No	
7) Academic level	Yes	No	
6) On-campus/off-campus living arrangements	Yes	No	
5) On-campus/distance education status	Yes	No	
iii) Independent/Dependent status	Yes	No	
ii) Estimated Family Contribution	Yes	No	
	Yes	No	

Aid Distribution

 \wedge



Emergency Grants - Counts, Student, and Institution Funds

What percentage of students received emergency grants and how much did students receive in emergency grants by fund type and student type?

Note: In early 2022, for the second annual report covering January 1, 2021-December 31, 2021, institutions have the option of taking more time to submit answers to questions marked with a clock symbol **1** in early 2022 as part of the second annual report (in alignment with the reporting schedule at the beginning of this data collection form) OR in early 2023 along with reporting the third annual report

a) Complete the following table:

When IPEDS definitions apply (categories labeled with "(IPEDS categories)" in the form), use the same category for each student that is used to report to IPEDS. For the second and third annual HEERF reports (reporting on calendar years 2021 and 2022 in early 2022 and early 2023 respectively), if a student is not reported to IPEDS, for example because they are not enrolled for credit in courses that could lead to an award, then report that student under "Students not categorized in IPEDS." In the fourth, and fifth annual HEERF reports "Students not categorized in IPEDS" will no longer be an option in the form and institutions will need to track all of their students (regardless of if they would be included in IPEDS enrollment counts) and categorize them using the IPEDS classification methodology

Emergency Financial Aid Grants Awarded to Students: Report only disbursements related to Emergency Financial Aid Grants including using those grants to satisfy outstanding accounts. Any disbursements unrelated to Emergency Financial Aid Grants should not be included in the reported expenditures

	Undergraduate ₆ full-time ₇ Pell grant recipients ₈	Undergraduate ₆ full-time ₇ Non- Pell grant recipients ₉	Undergraduate ₆ part-time Pell grant recipients	Undergraduate ₆ part-time Non- Pell grant recipients	Graduate full-time recipients	Graduate part-time recipients	Total
Number of Students How many students were enrolled? (unduplicated count for the reporting period)	Number	Number	Number	Number	Number	Number	то
	79	8	O	O	390	O	477

	Undergraduate ₆ full-time ₇ Pell grant recipients ₈	Undergraduate ₆ full-time ₇ Non- Pell grant recipients ₉	Undergraduate ₆ part-time Pell grant recipients	Undergraduate ₆ part-time Non- Pell grant recipients	Graduate full-time recipients	Graduate part-time recipients	Total
Number of HEERF Student Recipients - Emergency Grants to Students (unduplicated) How many students received HEERF emergency financial aid grants? (unduplicated across all HEERF sections)	Number	Number	Number	Number	Number	Number	To
	48	1	O	O	266	O	315
HEERF (a)(1) Student Aid Portion Amount Disbursed What was the amount disbursed directly to students as Emergency Financial Aid Grants?	Amount	Amount	Amount	Amount	Amount	Amount	To
	\$ 39,495	\$ 600	\$ 0	\$ 0	\$ 230,8(\$ 0	\$27

	Undergraduate ₆ full-time ₇ Pell grant recipients ₈	Undergraduate ₆ full-time ₇ Non- Pell grant recipients ₉	Undergraduate ₆ part-time Pell grant recipients	Undergraduate ₆ part-time Non- Pell grant recipients	Graduate full-time recipients	Graduate part-time recipients	Total
HEERF (a)(1) Student Aid Portion Amount Disbursed What was the amount of Emergency Financial Aid Grants applied to satisfy student's outstanding account balance upon receiving affirmative written consent from students to do so? If funds were not used for this purpose, report \$0. Include only amounts that benefited students who directly received Emergency Financial Aid Grants.	Amount	Amount	Amount	Amount	Amount	Amount	To
	\$ 0	\$ 0	\$ 0	\$ 0	\$ 0	\$ 0	\$0.1

	Undergraduate ₆ full-time ₇ Pell grant recipients ₈	Undergraduate ₆ full-time ₇ Non- Pell grant recipients ₉	Undergraduate ₆ part-time Pell grant recipients	Undergraduate ₆ part-time Non- Pell grant recipients	Graduate full-time recipients	Graduate part-time recipients	Total
HEERF (a)(1) Institutional Portion Amount Disbursed What was the amount disbursed directly to students as Emergency Financial Aid Grants?	Amount	Amount	Amount	Amount	Amount	Amount	To
	\$ 0	\$ 0	\$ 0	\$ 0	\$ 0	\$ 0	\$0.0

	Undergraduate ₆ full-time ₇ Pell grant recipients ₈	Undergraduate ₆ full-time ₇ Non- Pell grant recipients ₉	Undergraduate ₆ part-time Pell grant recipients	Undergraduate ₆ part-time Non- Pell grant recipients	Graduate full-time recipients	Graduate part-time recipients	Total
HEERF (a)(1) Institutional Portion Amount Disbursed What was the amount of Emergency Financial Aid Grants applied to satisfy student's outstanding account balances? If funds were not used for this purpose, report \$0. Include only amounts that benefited students who directly received Emergency Financial Aid Grants.	Amount	Amount	Amount	Amount	Amount	Amount	To
	\$ 0	\$ 0	\$ 0	\$ 0	\$ 0	\$ 0	\$0.(

⁶For students in both undergraduate and graduate categories, classify as a graduate student.

Emergency Grants - (a)(2), (a)(3), and (a)(4) Funds

⁷For students who had multiple enrollment intensities, classify as full-time.

⁸Designate the student as a Pell grant recipient if the student was a Pell grant recipient at any time within the applicable reporting period.

⁹Includes non-FAFSA filers.

What percentage of students received emergency grants and how much did students receive in emergency grants by fund type and student type?

Note: In early 2022, for the second annual report covering January 1, 2021-December 31, 2021, institutions have the option of taking more time to submit answers to questions marked with a clock symbol . Institutions can submit answers to questions marked with a clock symbol in early 2022 as part of the second annual report (in alignment with the reporting schedule at the beginning of this data collection form) OR in early 2023 along with reporting the third annual report

a) Complete the following table:

When IPEDS definitions apply (categories labeled with "(IPEDS categories)" in the form), use the same category for each student that is used to report to IPEDS. For the second and third annual HEERF reports (reporting on calendar years 2021 and 2022 in early 2022 and early 2023 respectively), if a student is not reported to IPEDS, for example because they are not enrolled for credit in courses that could lead to an award, then report that student under "Students not categorized in IPEDS." In the fourth, and fifth annual HEERF reports "Students not categorized in IPEDS" will no longer be an option in the form and institutions will need to track all of their students (regardless of if they would be included in IPEDS enrollment counts) and categorize them using the IPEDS classification methodology

Emergency Financial Aid Grants Awarded to Students: Report only disbursements related to Emergency Financial Aid Grants including using those grants to satisfy outstanding accounts. Any disbursements unrelated to Emergency Financial Aid Grants should not be included in the reported expenditures

	Undergraduate ₆ full-time ₇ Pell grant recipients ₈	Undergraduate ₆ full-time ₇ Non- Pell grant recipients ₉	Undergraduate ₆ part-time Pell grant recipients	Undergraduate ₆ part-time Non- Pell grant recipients	Graduate full-time recipients	Graduate part-time recipients	Total
HEERF (a)(2) Amount Disbursed (HBCUs, TCCUs, MSIs, and SIP) What was the amount disbursed directly to students as Emergency Financial Aid Grants? If funds were not used for this purpose, report \$0.	Amount	Amount	Amount	Amount	Amount	Amount	Total
	\$ 0	\$ 0	\$ 0	\$ 0	\$ 0	\$ 0	\$0.0

	Undergraduate ₆ full-time ₇ Pell grant recipients ₈	Undergraduate ₆ full-time ₇ Non- Pell grant recipients ₉	Undergraduate ₆ part-time Pell grant recipients	Undergraduate ₆ part-time Non- Pell grant recipients	Graduate full-time recipients	Graduate part-time recipients	Total
HEERF (a)(2) Amount Disbursed (HBCUs, TCCUs, MSIs, and SIP) What was the amount of Emergency Financial Aid Grants applied to satisfy student's outstanding account balances? If funds were not used for this purpose, report \$0. Include only amounts that benefited students who directly received Emergency Financial Aid Grants.	Amount	Amount	Amount	Amount	Amount	Amount	Total
	\$ 0	\$ 0	\$ 0	\$ 0	\$ 0	\$ 0	\$0.0

⁶For students in both undergraduate and graduate categories, classify as a graduate student.

Emergency Grants - Min/Max, Calculated Totals, and Averages

 $^{^{7}}$ For students who had multiple enrollment intensities, classify as full-time.

⁸Designate the student as a Pell grant recipient if the student was a Pell grant recipient at any time within the applicable reporting period.

⁹Includes non-FAFSA filers.

Emergency Grants - Title IV

What percentage of students received emergency grants and how much did students receive in emergency grants by fund type and student type?

Note: In early 2022, for the second annual report covering January 1, 2021-December 31, 2021, institutions have the option of taking more time to submit answers to questions marked with a clock symbol . Institutions can submit answers to questions marked with a clock symbol in early 2022 as part of the second annual report (in alignment with the reporting schedule at the beginning of this data collection form) OR in early 2023 along with reporting the third annual report

b) • Among the students enrolled in your institution, how many were NOT Title IV eligible throughout their enrollment during the reporting period?

Enrolled Students Not Eligible

Based on the Department's Final Regulations issued on May 14, 2021 (86 FR 26608, available at https://www.federalregister.gov/d/2021-10190), students are not required to be eligible for Title IV student financial aid in order to receive HEERF emergency financial aid grants. Title IV eligibility for this question is based on the number of students for whom the institution has received an Institutional Student Information Record (ISIR) plus the number of students who completed any alternative form developed by the institution. In reporting these data, students should be classified as Title IV eligible if they were determined to be Title IV eligible at any point during the reporting period.

- i) The percentage of students enrolled in your institution who were NOT Title IV eligible throughout their enrollment during the reporting period is

 Percentage of Enrolled Students Not Eligible
 1.26%
- c) Among students who received emergency financial aid grants, how many were NOT Title IV eligible throughout their enrollment during the reporting period?

 Students Not Eligible Who Received Grants
 - i) The percentage of students who received emergency financial aid grants who were not Title IV eligible throughout their enrollment during the reporting period is

 Percentage of Students Not Eligible Who Received Grants
 0.63%

Emergency Grants - Race/Ethnicity

What percentage of students received emergency grants and how much did students receive in emergency grants by fund type and student type?

Note: In early 2022, for the second annual report covering January 1, 2021-December 31, 2021, institutions have the option of taking more time to submit answers to questions marked with a clock symbol . Institutions can submit answers to questions marked with a clock symbol in early 2022 as part of the second annual report (in alignment with the reporting schedule at the beginning of this data collection form) OR in early 2023 along with reporting the third annual report

d) What number of students were enrolled, what number received emergency grants, and how much grant aid did the students receive by IPEDS race/ethnicity categories?

Race/Ethnicity (IPEDS categories)	Enrolled student count (unduplicated)	Number of students who received at least one Emergency Financial Aid Grant (unduplicated)	What was the total amount of Emergency Financial Aid Grants disbursed to students through all HEERF funds?	Average HEERF Amount Awarded
American Indian or Alaska	Count	Number	Amount	Amount
Native	O	O	\$ O	
Asian	Count 1	Number O	Amount \$ 0	Amount
Black or African American	Count 1	Number O	Amount \$ 0	Amount
Hispanic/Latino	Count	Number	Amount	Amount
	454	309	\$ 266,310	\$861.84
Native Hawaiian or Other	Count	Number	Amount	Amount
Pacific Islander	O	O	\$ 0	
White	Count	Number	Amount	Amount
	17	4	\$ 3,060	\$765.00

Two or more races	Count O	Number O	Amount \$ 0	Amount
Race/ethnicity unknown	Count 4	Number 2	Amount \$ 1,530	Amount \$765.00
Nonresident alien	Count O	Number O	Amount \$ 0	Amount
Students not categorized in IPEDS	Count O	Number O	Amount \$ 0	Amount

Emergency Grants - Gender and Age

What percentage of students received emergency grants and how much did students receive in emergency grants by fund type and student type?

Note: In early 2022, for the second annual report covering January 1, 2021-December 31, 2021, institutions have the option of taking more time to submit answers to questions marked with a clock symbol . Institutions can submit answers to questions marked with a clock symbol in early 2022 as part of the second annual report (in alignment with the reporting schedule at the beginning of this data collection form) OR in early 2023 along with reporting the third annual report

e) What number of students were enrolled, what number received emergency grants, and how much grant aid did the students receive by IPEDS gender categories?

Gender/Age (IPEDS categories)

Enrolled student count (unduplicated)

Number of students who received at least one Emergency Financial Aid Grant (unduplicated) What was the total amount of grants disbursed to students through all HEERF funds?

Average HEERF
Amount Awarded

e) What number of students were enrolled, what number received emergency grants, and how much grant aid did the students receive by IPEDS gender categories?

Gender/Age (IPEDS categories)	Enrolled student count (unduplicated)	Number of students who received at least one Emergency Financial Aid Grant (unduplicated)	What was the total amount of grants disbursed to students through all HEERF funds?	Average HEERF Amount Awarded
Men	Count	Number	Amount	Amount
	190	125	\$ 106,230	\$849.84
Women	Count	Number	Amount	Amount
	287	190	\$ 164,670	\$866.68
Students not categorized in IPEDS	Count O	Number O	Amount \$ 0	Amount

f) What number of students were enrolled, what number received emergency grants and how much grant aid did the students receive by IPEDS age categories?

Institutions should follow IPEDS Fall enrollment guidelines (https://nces.ed.gov/ipeds/use-the-data/survey-components/8/fall-enrollment) for when to capture a student's age. For example, institutions operating on a traditional academic year calendar (semester, trimester, quarter, or 4-1-4) report Fall enrollment as of the institution's official fall reporting date or October 15. Institutions operating on a calendar that differs by program or that enrolls students on a continuous basis (referred to as program reporters) report Fall enrollment as students enrolled any time during the period August 1 and October 31.

Ages 25 and older	Count	Number	Amount	Amount
	322	226	\$ 199,605	\$883.21
Ages 24 and younger	Count	Number	Amount	Amount
	155	89	\$ 71,295	\$801.07

e) What number of students were enrolled, what number received emergency grants, and how much grant aid did the students receive by IPEDS gender categories?

Gender/Age (IPEDS categories)	Enrolled student count (unduplicated)	Number of students who received at least one Emergency Financial Aid Grant (unduplicated)	What was the total amount of grants disbursed to students through all HEERF funds?	Average HEERF Amount Awarded
Age not available in administrative records (e.g., IPEDS, FAFSA, etc.)	Count O	Number O	Amount \$ 0	Amount

Institutional Expenditures



Has your institution designated HEERF program funds for a specific purpose or budget objective in future calendar years (for example, operation and maintenance of plant, academic programs, residential programs, future institutional aid)?



1) If no, are HEERF program funds being reserved for use as needed?



b) Provide the total amount of HEERF funds expended during the reporting period on each of the following categories:

Providing additional Emergency Financial Aid Grants to students.

Amount in (a)(1) institutional dollars \$0.00

Amount in (a)(2) dollars, if applicable \$0.00

Amount in (a)(3) dollars, if applicable \$0.00

Using Emergency Financial Aid (forgiveness, room, board, tuition	Grants to cover student outstanding ac n, or fees.	count balances for costs such as debt
Amount in (a)(1) institutional dollars \$0.00	Amount in (a)(2) dollars, if applicable $\$0.00$	Amount in (a)(3) dollars, if applicable $\$0.00$
Explanatory Notes		
Indirect cost recovery/facilities	and administrative costs charged on th	e grants.
Amount in (a)(1) institutional dollars \$ O	Amount in (a)(2) dollars, if applicable $$0$	Amount in (a)(3) dollars, if applicable \$ 0
Explanatory Notes		
Covering the cost of providing a the added cost of technology fe	dditional technology hardware to stud	ents, such as laptops or tablets, or cov
Amount in (a)(1) institutional dollars \$ O	Amount in (a)(2) dollars, if applicable \$ 0	Amount in (a)(3) dollars, if applicable \$ 0
Explanatory Notes		

Amount in (a)(1) institutional dollars \$ 0

Amount in (a)(2) dollars, if applicable $\$ $\$ $\$ $\$

Amount in (a)(3) dollars, if applicable

Explanatory Notes

Subsidizing off-campus housing costs due to dormitory closures or decisions to limit housing to one student per room; subsidizing housing costs to reduce housing density; paying for hotels or other off-campus housing for students who need to be isolated; paying travel expenses for students who need to leave campus early due to coronavirus infections or campus interruptions.

Amount in (a)(1) institutional dollars \$ 0

Amount in (a)(2) dollars, if applicable

Amount in (a)(3) dollars, if applicable

\$0

Explanatory Notes

Subsidizing food service to reduce density in eating facilities, to provide pre-packaged meals, or to add hours to food service operations to accommodate social distancing.

Amount in (a)(1) institutional dollars \$ 0

Amount in (a)(2) dollars, if applicable \$ 0

Amount in (a)(3) dollars, if applicable

\$0

\$0

Explanatory Notes

Costs related to operating additional class sections to enable social distancing, such as those for hiring more instructors and increasing campus hours of operations.

Amount in (a)(1) institutional dollars \$ 2.900

Amount in (a)(2) dollars, if applicable \$ 0

Amount in (a)(3) dollars, if applicable

\$0

	n order to increase COVID-19 safety operation	ons.			
Campus safety and operations. Including costs or expenses related to the disinfecting and cleaning of dorms and other campus facilities, purchases of personal protective equipment (PPE), purchases of cleaning supplies, adding personnel to increase the frequency of cleaning, the reconfiguration of facilities to promote social distancing, etc.					
mount in (a)(1) institutional dollars O	Amount in (a)(2) dollars, if applicable $\$~0$	Amount in (a)(3) dollars, if applicable $\$ 0$			
Explanatory Notes					
omputers) to reduce the numb	ndditional instructional equipment and seer of students sharing equipment or su	supplies (such as laboratory equipment o pplies during a single class period and to			
nount in (a)(1) institutional dollars	Amount in (a)(2) dollars, if applicable	Amount in (a)(3) dollars, if applicable			
mount in (a)(1) institutional dollars 23,407.20 Explanatory Notes		Amount in (a)(3) dollars, if applicable \$ 0			
nount in (a)(1) institutional dollars 23,407.20 Explanatory Notes Funds were used to acquire instructure in the company of th	Amount in (a)(2) dollars, if applicable \$ 0 ctional equipment and supplies in order to im	Amount in (a)(3) dollars, if applicable \$ 0			
	Amount in (a)(2) dollars, if applicable \$ 0 ctional equipment and supplies in order to im	Amount in (a)(3) dollars, if applicable \$ 0 aprove COVID-19 safety.			

Purchasing, leasing, or renting additional equipment or software to enable distance learning, or upgrading campus

wi-fi access or extending open networks to parking lots or public spaces, etc.

Amount in (a)(1) institutional dollars

Amount in (a)(2) dollars, if applicable

Amount in (a)(3) dollars, if applicable

\$ 136.602.42

\$ 17.761

\$0

Explanatory Notes

Funds were used to support acquisition technology for distance learning and social distancing. Also, used to support the implementation Student Information System.

Implementing evidence-based practices to monitor and suppress coronavirus in accordance with public health guidelines.

Including funding to cover the cost of vaccine distribution.

Amount in (a)(1) institutional dollars

Amount in (a)(2) dollars, if applicable

Amount in (a)(3) dollars, if applicable

\$0

\$0

\$0

Explanatory Notes

Conducting direct outreach to financial aid applicants about the opportunity to receive a financial aid adjustment due to the recent unemployment of a family member or independent student, or other circumstances, described in section 479A of the Higher Education Act of 1965.

Amount in (a)(1) institutional dollars

Amount in (a)(2) dollars, if applicable

Amount in (a)(3) dollars, if applicable

\$0

\$0

\$0

Explanatory Notes

Replacing lost revenue from all sources.

Please see the Department's HEERF Lost Revenue FAQs (March 19, 2021) for more information regarding what may be appropriately included in an estimate of lost revenue.

Amount in (a)(1) institutional dollars

Amount in (a)(2) dollars, if applicable

Amount in (a)(3) dollars, if applicable

\$0

\$0

\$0

Explanatory Notes Other Uses of (a)(1) Institutional Portion funds. Amount in (a)(1) institutional dollars \$0 **Explanatory Notes** Other uses of (a)(2) or (a)(3) funds, if applicable. Amount in (a)(2) dollars, if applicable Amount in (a)(3) dollars, if applicable \$0 **Explanatory Notes** Annual Institutional Expenditures for each Program Amount in (a)(1) institutional dollars Amount in (a)(2) dollars, if applicable Amount in (a)(3) dollars, if applicable \$162,909.62 \$17.761.00 \$0.00 **Total of Institutional Annual Expenditures** Amount in all institutional dollars \$180,670.62 **Lost Revenue**

c) Estimate how much of the lost revenue reported above came from revenue lost from each of the following sources: These categories are the categories described in Question 3 of the HEERF Lost Revenue FAQs (March 19, 2021, available at https://www2.ed.gov/about/offices/list/ope/heerflostrevenuefaas.pdf).

Academic Resources
Estimated Amount

\$0

Unpaid student accounts receivable or other student account debts (including tuition, fees, and institutional charges) Estimated Amount \$0 Room and board
Estimated Amount

\$0

Enrollment declines, including reduced tuition, fees, and institutional charges Estimated Amount \$ 0

Supported research
Estimated Amount
\$ 0

Summer terms and camps
Estimated Amount

\$0

Auxiliary services sources
Estimated Amount

\$ O

Cancelled ancillary events
Estimated Amount

\$0

Disruption of food service Estimated Amount

\$0

Dormitory services

Estimated Amount \$ 0

Childcare services

Estimated Amount

\$0

Use of facilities or venues, including external events such as weddings,

receptions, or conferences (other than facilities associated with sectarian instruction or religious

worship)
Estimated Amount

\$0

Bookstore revenue

Estimated Amount \$ 0

Parking revenue
Estimated Amount

\$0

Lease revenue

Estimated Amount \$ 0

Royalties Estimated Amount

\$0

Other operating revenue

Estimated Amount

\$0

Total (a)(1) lost revenue funds

\$0

\$0

Total (a)(2) lost revenue funds

\$0

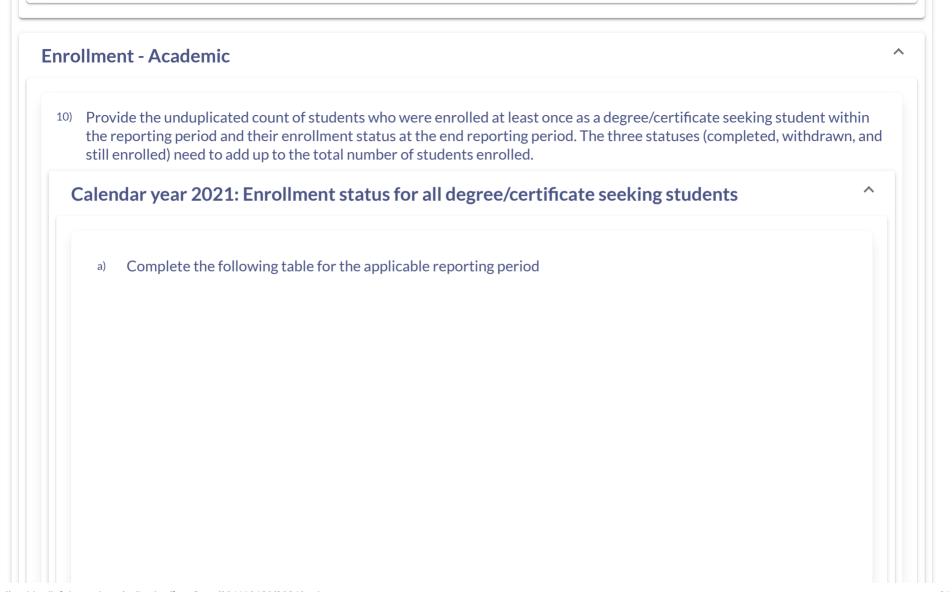
\$0

Total (a)(3) lost revenue funds

\$0

\$0

Estimated amounts need to sum to amounts reported in 9b



	Number of degree/certificate seeking students	Number of degree/certificate seeking students who completed a program at your institution during the reporting period	Number of degree/certificate seeking students who did not complete during the reporting period but were still enrolled at your institution (i.e., last enrollment record at the end of the reporting period is not a withdraw record)	Number of degree/certificate seeking students who did not complete and withdrew from your institution (i.e., no completion record during the reporting period and the last enrollment record at the end of the reporting period is a withdraw record)
Academic level UNDERGRADUATE STUDENTS For students in both undergraduate and graduate categories, classify as a graduate student	Number	Number	Number	Number
	87	16	59	12
Academic level GRADUATE STUDENTS For students in both undergraduate and graduate categories, classify as a graduate student	Number	Number	Number	Number
	390	60	308	22
Pell grant status (undergraduates only) PELL GRANT RECIPIENTS Designate the student as a Pell grant recipient if the student was a Pell grant recipient at any time within the applicable reporting period	Number	Number	Number	Number
	79	15	54	10

Pell grant status (undergraduates only) NON-PELL GRANT RECIPIENTS Designate the student as a Pell grant recipient if the student was a Pell grant recipient at any time within the applicable reporting period	Number	Number	Number	Number
	8	1	3	4
Enrollment intensity PART-TIME For students who had multiple enrollment intensities, classify as full-time	Number	Number	Number	Number
	O	O	O	O
Enrollment intensity FULL-TIME For students who had multiple enrollment intensities, classify as full-time	Number	Number	Number	Number
	477	76	367	34

Calendar year 2020: Enrollment status for all degree/certificate seeking students •

^

b) Complete the following table

	Number of degree/certificate seeking students enrolled during the calendar year	Number of degree/certificate seeking students who completed a program at your institution during the calendar year	Number of degree/certificate seeking students who did not complete calendar year but were still enrolled at your institution (i.e., last enrollment record at the end of the calendar year is not a withdraw record)	Number of degree/certificate seeking students who did not complete calendar year and withdrew from your institution (i.e., no completion record and the last enrollment record at the end of the calendar year is a withdraw record)
Academic level UNDERGRADUATE STUDENTS For students in both undergraduate and graduate categories, classify as a graduate student	Number	Number	Number	Number
	80	16	56	8
Academic level GGRADUATE STUDENTS For students in both undergraduate and graduate categories, classify as a graduate student	Number	Number	Number	Number
	364	67	285	12
Pell grant status (undergraduates only) PELL GRANT RECIPIENTS Designate the student as a Pell grant recipient if the student was a Pell grant recipient at any time within the applicable reporting period	Number	Number	Number	Number
	64	9	53	2

Pell grant status (undergraduates only) NON-PELL GRANT RECIPIENTS Designate the student as a Pell grant recipient if the student was a Pell grant recipient at any time within the applicable reporting period	Number	Number	Number	Number
	4	1	3	O
Enrollment intensity PART-TIME For students who had multiple enrollment intensities, classify as full-time	Number	Number	Number	Number
	O	O	O	O
Enrollment intensity FULL-TIME For students who had multiple enrollment intensities, classify as full-time	Number	Number	Number	Number
	444	83	341	20

Calendar year 2019: Enrollment status for all degree/certificate seeking students •

^

c) Complete the following table

	Number of degree/certificate seeking students enrolled during the calendar year	Number of degree/certificate seeking students who completed a program at your institution during the calendar year	Number of degree/certificate seeking students who did not complete calendar year but were still enrolled at your institution (i.e., last enrollment record at the end of the calendar year is not a withdraw record)	Number of degree/certificate seeking students who did not complete calendar year and withdrew from your institution (i.e., no completion record and the last enrollment record at the end of the calendar year is a withdraw record)
Academic level UNDERGRADUATE STUDENTS For students in both undergraduate and graduate categories, classify as a graduate student	Number	Number	Number	Number
	62	5	55	2
Academic level GGRADUATE STUDENTS For students in both undergraduate and graduate categories, classify as a graduate student	Number	Number	Number	Number
	357	128	219	10
Pell grant status (undergraduates only) PELL GRANT RECIPIENTS Designate the student as a Pell grant recipient if the student was a Pell grant recipient at any time within the applicable reporting period	Number	Number	Number	Number
	47	8	37	2

Pell grant status (undergraduates only) NON-PELL GRANT RECIPIENTS Designate the student as a Pell grant recipient if the student was a Pell grant recipient at any time within the applicable reporting period	Number	Number	Number	Number
	4	2	2	O
Enrollment intensity PART-TIME For students who had multiple enrollment intensities, classify as full-time	Number	Number	Number	Number
	O	O	O	O
Enrollment intensity FULL-TIME For students who had multiple enrollment intensities, classify as full-time	Number	Number	Number	Number
	419	133	274	12



	Number of degree/certificate seeking students	Number of degree/certificate seeking students who completed a program at your institution during the reporting period	Number of degree/certificate seeking students who did not complete during the reporting period but were still enrolled at your institution (i.e., last enrollment record at the end of the reporting period is not a withdraw record)	Number of degree/certificate seeking students who did not complete and withdrew from your institution (i.e., no completion record during the reporting period and the last enrollment record at the end of the reporting period is a withdraw record)
Race/ethnicity (IPEDS categories) AMERICAN INDIAN OR ALASKA NATIVE	Number	Number	Number	Number
	O	O	O	O
Race/ethnicity (IPEDS categories) ASIAN	Number	Number	Number	Number
	1	O	1	O
Race/ethnicity (IPEDS categories) BLACK OR AFRICAN AMERICAN	Number	Number	Number	Number
	1	O	1	O
Race/ethnicity (IPEDS categories) HISPANIC/LATINO	Number	Number	Number	Number
	454	74	347	33
Race/ethnicity (IPEDS categories) NATIVE HAWAIIAN OR OTHER PACIFIC ISLANDER	Number	Number	Number	Number
	O	O	O	O

Race/ethnicity (IPEDS categories) WHITE	Number	Number	Number	Number
	17	1	15	1
Race/ethnicity (IPEDS categories) TWO OR MORE RACES	Number	Number	Number	Number
	O	O	O	O
Race/ethnicity (IPEDS categories) RACE/ETHNICITY UNKNOWN	Number	Number	Number	Number
	4	1	3	O
Race/ethnicity (IPEDS categories) NONRESIDENT ALIEN	Number	Number	Number	Number
	O	O	O	O

Calendar year 2020: Enrollment status for all degree/certificate seeking students ()

b) Complete the following table

	Number of degree/certificate seeking students enrolled during the calendar year	Number of degree/certificate seeking students who completed a program at your institution during the calendar year	Number of degree/certificate seeking students who did not complete calendar year but were still enrolled at your institution (i.e., last enrollment record at the end of the calendar year is not a withdraw record)	Number of degree/certificate seeking students who did not complete calendar year and withdrew from your institution (i.e., no completion record and the last enrollment record at the end of the calendar year is a withdraw record)
Race/ethnicity (IPEDS categories) AMERICAN INDIAN OR ALASKA NATIVE	Number	Number	Number	Number
	1	1	O	O
Race/ethnicity (IPEDS categories) ASIAN	Number	Number	Number	Number
	1	1	O	0
Race/ethnicity (IPEDS categories) BLACK OR AFRICAN AMERICAN	Number	Number	Number	Number
	O	O	O	O
Race/ethnicity (IPEDS categories) HISPANIC/LATINO	Number	Number	Number	Number
	437	71	346	20
Race/ethnicity (IPEDS categories) NATIVE HAWAIIAN OR OTHER PACIFIC ISLANDER	Number	Number	Number	Number
	O	O	O	O

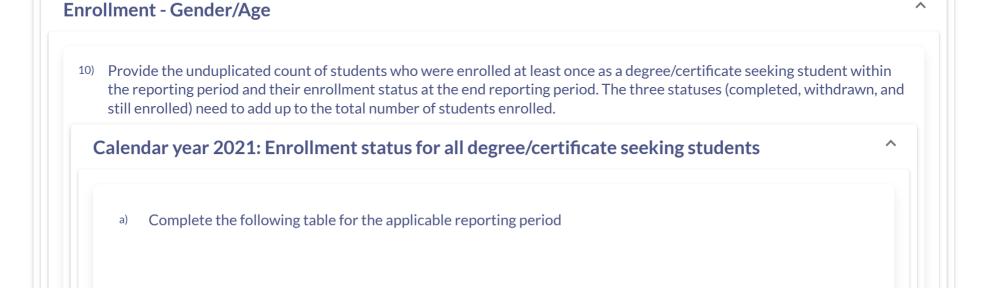
Race/ethnicity (IPEDS categories) WHITE	Number	Number	Number	Number
	4	O	4	0
Race/ethnicity (IPEDS categories) TWO OR MORE RACES	Number	Number	Number	Number
	O	O	O	O
Race/ethnicity (IPEDS categories) RACE/ETHNICITY UNKNOWN	Number	Number	Number	Number
	1	O	1	O
Race/ethnicity (IPEDS categories) NONRESIDENT ALIEN	Number	Number	Number	Number
	O	O	O	O

Calendar year 2019: Enrollment status for all degree/certificate seeking students ()

c) Complete the following table

	Number of degree/certificate seeking students enrolled during the calendar year	Number of degree/certificate seeking students who completed a program at your institution during the calendar year	Number of degree/certificate seeking students who did not complete calendar year but were still enrolled at your institution (i.e., last enrollment record at the end of the calendar year is not a withdraw record)	Number of degree/certificate seeking students who did not complete calendar year and withdrew from your institution (i.e., no completion record and the last enrollment record at the end of the calendar year is a withdraw record)
Race/ethnicity (IPEDS categories) AMERICAN INDIAN OR ALASKA NATIVE	Number	Number	Number	Number
	2	1	O	1
Race/ethnicity (IPEDS categories) ASIAN	Number	Number	Number	Number
	2	2	O	O
Race/ethnicity (IPEDS categories) BLACK OR AFRICAN AMERICAN	Number	Number	Number	Number
	O	O	O	O
Race/ethnicity (IPEDS categories) HISPANIC/LATINO	Number	Number	Number	Number
	403	123	269	11
Race/ethnicity (IPEDS categories) NATIVE HAWAIIAN OR OTHER PACIFIC ISLANDER	Number	Number	Number	Number
	O	O	O	O

Race/ethnicity (IPEDS categories) WHITE	Number	Number	Number	Number
	10	6	4	O
Race/ethnicity (IPEDS categories) TWO OR MORE RACES	Number	Number	Number	Number
	O	O	O	O
Race/ethnicity (IPEDS categories) RACE/ETHNICITY UNKNOWN	Number	Number	Number	Number
	2	1	1	O
Race/ethnicity (IPEDS categories) NONRESIDENT ALIEN	Number	Number	Number	Number
	O	O	O	O



	Number of degree/certificate seeking students	Number of degree/certificate seeking students who completed a program at your institution during the reporting period	Number of degree/certificate seeking students who did not complete during the reporting period but were still enrolled at your institution (i.e., last enrollment record at the end of the reporting period is not a withdraw record)	Number of degree/certificate seeking students who did not complete and withdrew from your institution (i.e., no completion record during the reporting period and the last enrollment record at the end of the reporting period is a withdraw record)
Gender (IPEDS categories) WOMEN	Number	Number	Number	Number
	287	49	218	20
Gender (IPEDS categories) MEN	Number	Number	Number	Number
	190	27	149	14
Age (IPEDS categories) AGES 25 AND OLDER	Number	Number	Number	Number
	322	61	245	16
Age (IPEDS categories) AGES 24 AND YOUNGER	Number	Number	Number	Number
	155	15	122	18
Age (IPEDS categories) AGE NOT AVAILABLE IN ADMINISTRATIVE RECORDS (E.G., IPEDS, FAFSA, ETC.)	Number	Number	Number	Number
	O	O	O	O

Calendar year 2020: Enrollment status for all degree/certificate seeking students ()

b) Complete the following table

This table provides a historical comparison point for the current reporting period and since it is historical information it does not have to be updated on an annual basis. Institutions should submit responses in the early 2022 data collection process. However, if institutions need more time, they can submit responses in the early 2023 data collection process

	Number of degree/certificate seeking students enrolled during the calendar year	Number of degree/certificate seeking students who completed a program at your institution during the calendar year	Number of degree/certificate seeking students who did not complete calendar year but were still enrolled at your institution (i.e., last enrollment record at the end of the calendar year is not a withdraw record)	degree/certificate seeking students who did not complete calendar year and withdrew from your institution (i.e., no completion record and the last enrollment record at the end of the calendar year is a withdraw record)
Gender (IPEDS categories) WOMEN	Number	Number	Number	Number
	275	54	211	10
Gender (IPEDS categories) MEN	Number	Number	Number	Number
	169	29	130	10

Number of

Age (IPEDS categories) AGES 25 AND OLDER	Number	Number	Number	Number
	346	75	259	12
Age (IPEDS categories) AGES 24 AND YOUNGER	Number	Number	Number	Number
	98	8	82	8
Age (IPEDS categories) AGE NOT AVAILABLE IN ADMINISTRATIVE RECORDS (E.G., IPEDS, FAFSA, ETC.)	Number	Number	Number	Number
	O	O	O	O

Calendar year 2019: Enrollment status for all degree/certificate seeking students ()

^

c) Complete the following table

	Number of degree/certificate seeking students enrolled during the calendar year	Number of degree/certificate seeking students who completed a program at your institution during the calendar year	Number of degree/certificate seeking students who did not complete calendar year but were still enrolled at your institution (i.e., last enrollment record at the end of the calendar year is not a withdraw record)	Number of degree/certificate seeking students who did not complete calendar year and withdrew from your institution (i.e., no completion record and the last enrollment record at the end of the calendar year is a withdraw record)
Gender (IPEDS categories) WOMEN	Number	Number	Number	Number
	261	77	175	9
Gender (IPEDS categories) MEN	Number	Number	Number	Number
	158	56	99	3
Age (IPEDS categories) AGES 25 AND OLDER	Number	Number	Number	Number
	364	133	221	10
Age (IPEDS categories) AGES 24 AND YOUNGER	Number	Number	Number	Number
	55	O	53	2
Age (IPEDS categories) AGE NOT AVAILABLE IN ADMINISTRATIVE RECORDS (E.G., IPEDS, FAFSA, ETC.)	Number	Number	Number	Number
	O	O	O	O

FTE Positions

Provide the number of full-time equivalent (FTE) positions as of the listed reporting dates by IPEDS categories. (The number of FTE positions includes all staff regardless of whether the position is funded by Federal, State, local, or other funds—including instructional and non-instructional staff and contractors—and equals the sum of the number of full-time positions plus the full-time equivalent of the number of part-time positions).

Instructional Staff

An occupational category that is comprised of staff who are either: 1) Primarily Instruction or 2) Instruction combined with research and/or public service. The intent of the Instructional Staff category is to include all individuals whose primary occupation includes instruction at the institution.

- a) Full-time equivalent (FTE) positions as of November 1, 2018
 - 41

- b) Full-time equivalent (FTE) positions as of November 1, 2019
 - 41

- c) Full-time equivalent (FTE) positions as of November 1, 2020
 - 41

- d) Full-time equivalent (FTE) positions as of November 1, 2021
 - 41

Non-Instructional Staff

a) Full-time equivalent (FTE) positions as of November 1, 2018

80

Full-time equivalent (FTE) positions as of November 1, 2019

80

c) Full-time equivalent (FTE) positions as of November 1, 2020

80

d) Full-time equivalent (FTE) positions as of November 1, 2021

80

Accreditor Approval

Website Policies | API Documentation | Glossary | About the Data | Grantee Help

ED.gov